



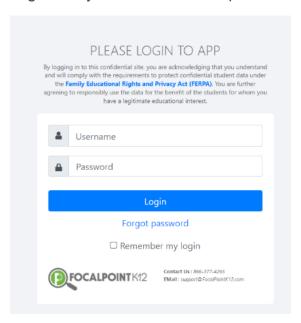
Arizona Achievement Tutoring Program Student Experience Training Manual

This manual will guide students who will be participating in tutoring through the Arizona Achievement Tutoring Program through the process of testing within Focal Point. This guide is intended to accompany the asynchronous training session available to Tutors.

Within FocalPoint, students will follow these steps:

Step 1: Receive Your Login

- To access FocalPoint, visit https://ade.backpack.education
 (You may want to bookmark this URL)
- There you will login with your username and password.



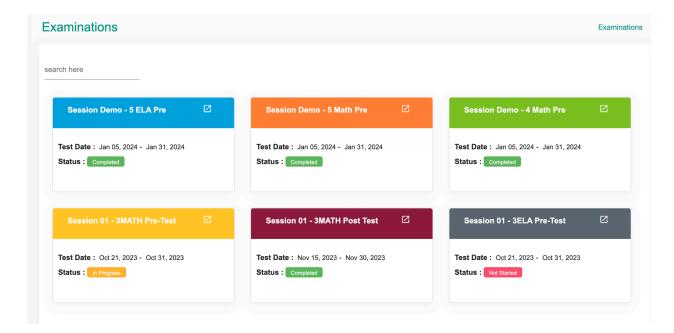
- You will be receiving your username and password from either your Test Coordinator (TC) or from your Tutor.
- Once you have your login information, you can keep track of it here:
 - O Username:
 - o Password:





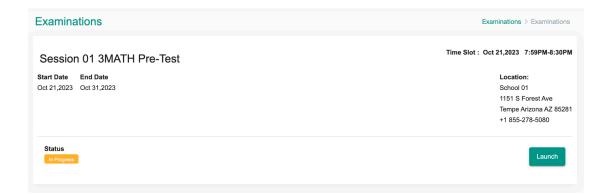
Step 2: Access the Enrollment Page

- When you log in, you will see the enrollment page.
- This page displays all the tests you are registered for. You will have a tile for your pre-test at the beginning of the tutoring session and, when it is time, you will have a tile for your post-test.



Step 3: Explore Your Test Registrations

- Each test tile shows all of the important details about your test, such as the test title, date, and test status.
- If your tests show "Not Started," it means you haven't begun the tests yet.
- Within the test tile, you'll find more information, including the test location and instructions.

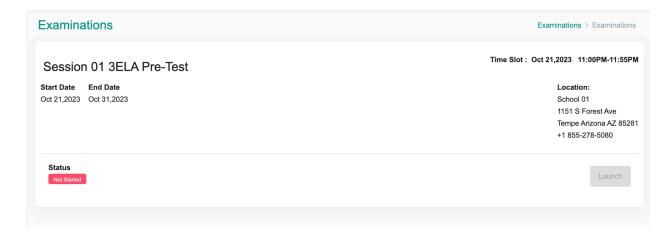






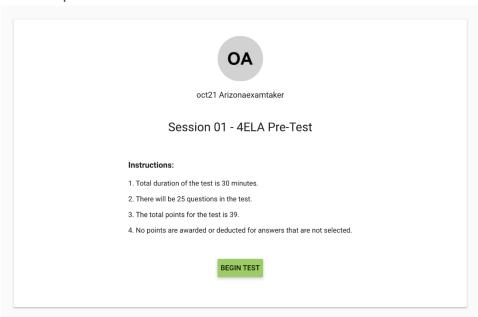
Step 4: Launch the Test

- Click the "Launch" button to begin the test.
- If the button is grayed out, it means that your Tutor hasn't activated the test. This ensures you take the test at the right time.



Step 5: Start the Test

- When your test is ready, click the launch button.
- You'll be presented with test instructions.



After reading the instructions, you can click Begin Test to take your test.





You're now ready to take your tests! If you have any questions or need assistance, please ask your tutor or refer to our support resources. As a reminder, you can:

- Visit the AZ Achievement Tutoring Help Center from the Help menu in FocalPoint.
- Call: 866.377.4265
- Email: <u>AchievementTutoringSupport@focalpointk12.com</u>

Good luck with your exams!